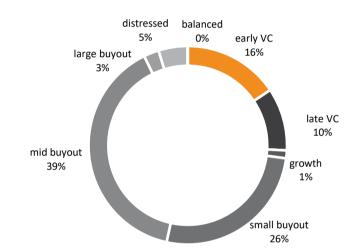
castle PRIVATE EQUITY

Monthly report – 31 December 2023

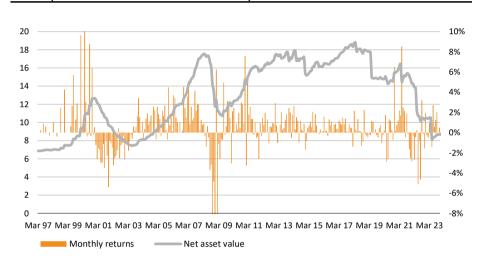
In USD and unaudited, unless otherwise stated

NAV update as at 31 December 2023	
Monthly net return	-0.2%
Year to date net return	3.8%
NAV per share	8.66
NAV per share in CHF	7.29
Share price as at 31 December 2023	
Price in CHF	4.40
Year to date price return in CHF (excl. capital repayment May 2023)	-42.9%
Premium / discount in CHF	-39.6%
Portfolio information	
Net asset value (USD million)	87.5
Private equity assets (USD million)	79.9
Investment degree	91.3%
Net liquidity* (USD million)	7.6
Net liquidity* monthly change (USD million)	0.9
Uncalled commitments (USD million)	34.2
Uncalled commitments (% of NAV)	39.0%
Shares in circulation (million, net of buybacks)	10.105
USD / CHF exchange rate	0.84
*cash + short-term assets - bank debt and other liabilities	
NAV by investment stage as at 31 December 2023	



CastlePE's net asset value decreased by 0.2 per cent during December. The monthly investment result was mainly guided by valuation decreases throughout the portfolio. The negative investment performance was further reduced by the 1.3 per cent decrease in the value of the Euro versus the Dollar during the month. December's cash flows were favourable: CastlePE received distributions of around USD 1.0 million and there were no investment level outflows during the month. Uncalled capital ended the month at USD 34.2 million or 39.0 per cent of net asset value.

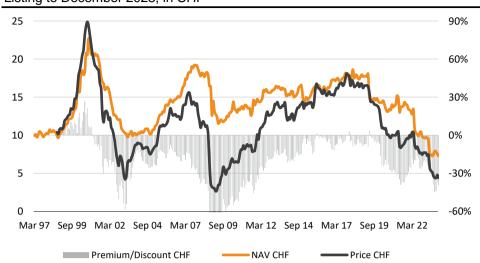
NAV performance in USD from April 1997 to December 2023



Monthly	Monthly net returns (%), NAV in USD (from April 1997 to December 2023)												
	Jan	Feb	Mar	Apr	May	Jun	Jul	Aug	Sep	Oct	Nov	Dec	YTD
2023	-0.29	-0.49	1.00	-0.12	-1.45	2.71	0.56	1.24	2.05	-0.31	0.48	-0.25	3.76
2022	-2.87	-0.31	-2.69	-0.46	0.22	-5.12	-0.80	-4.66	3.21	-0.14	-1.56	1.96	-28.72
2021	0.74	1.20	2.20	1.68	8.51	2.47	2.14	-0.48	1.88	-0.11	-1.63	-2.52	15.32
2020	-1.04	-0.24	0.18	1.73	-2.87	-2.64	1.29	1.17	0.28	-0.72	6.50	0.15	3.54
2019	-0.31	-0.48	-0.19	-0.26	1.20	1.05	-0.09	0.33	-0.24	-0.50	0.43	0.75	1.35
2018	0.44	-1.40	2.17	0.31	0.15	1.32	0.11	0.09	-1.69	-1.02	2.21	-0.14	5.25
2017	0.36	0.36	1.17	0.92	0.78	1.47	0.84	1.36	0.11	0.08	0.82	0.51	9.13
2016	-0.05	0.15	1.55	0.17	0.17	-0.32	1.29	0.73	1.09	0.07	0.80	0.85	6.68
2015	-0.86	0.44	0.70	1.09	0.55	2.04	0.21	1.84	0.69	0.03	-0.16	0.30	7.07
2014	-0.54	1.76	2.64	0.32	1.50	1.17	-1.02	1.15	0.30	0.15	0.86	-1.70	6.71
2013	0.70	-1.04	0.02	0.80	2.06	0.27	0.47	1.24	1.81	-0.05	2.41	1.98	11.12
2012	-0.36	1.48	0.77	1.97	-0.03	1.30	-1.05	0.61	0.55	0.94	0.86	2.93	10.35
2011	-3.27	5.34	1.76	2.54	1.35	1.34	-0.20	1.03	-0.55	-0.42	-2.59	0.94	7.20
2010	-3.05	2.09	2.43	0.12	0.87	0.28	1.92	0.42	2.97	2.78	0.90	7.59	20.73
2009	6.25	-9.55	-1.14	-2.60	-0.64	-0.74	4.94	-0.22	0.62	3.10	2.89	1.45	3.48
2008	1.25	0.76	0.86	-0.35	-1.40	0.64	-0.51	-3.72	-3.17	-11.87	-4.87	-12.79	-30.99
2007	1.48	3.57	5.12	0.86	2.54	1.19	1.45	4.13	2.13	2.78	2.82	0.23	32.13
2006	1.90	0.11	3.69	3.39	1.47	1.01	-0.04	1.03	-0.05	0.18	4.52	2.44	21.37
2005	-0.66	2.53	1.85	1.35	-0.32	2.16	1.64	2.66	0.24	-0.68	4.48	0.75	17.07
2004	0.10	1.07	-0.74	0.32	1.39	1.90	0.79	1.15	1.70	-0.21	2.55	2.20	12.86
2003	-0.98	-1.10	-1.81	-0.91	-0.24	-0.61	0.59	0.17	0.57	1.60	3.42	1.54	2.14
2002	-1.06	-1.51	-3.24	-2.51	-2.33	-1.76	0.44	-2.53	-1.28	-1.03	-0.31	-2.68	-18.14
2001	-1.24	-2.64	-1.54	-1.72	-3.01	-2.96	-1.14	-3.52	-0.73	-2.30	-5.40	-0.82	-24.00
2000	9.64	0.52	0.54	13.18	3.03	-0.36	-0.14	8.75	-0.34	6.43	-0.21	0.52	48.74
1999	0.00	0.00	0.00	0.00	0.64	2.66	5.70	0.01	1.30	2.89	0.02	0.06	13.92
1998	0.00	0.00	0.98	0.00	0.00	-0.38	0.00	0.00	2.44	0.00	0.00	4.25	7.43
Source: LGT C	Source: LGT CP / Bloomberg												

castle PRIVATE EQUITY

NAV, price and premium/discount Listing to December 2023, in CHF



Key facts

Investment manager LGT Private Equity Advisers Investment adviser LGT Capital Partners Custodian* **BNP** Paribas Fund Administration Services Ireland Limited Auditor **PricewaterhouseCoopers** Swiss legal counsel Niederer Kraft & Frey Fees 1.0% management fee and 10% performance fee (subject to high watermark of USD 932.8 million) Market quote Quoted and traded daily in CHF on SIX Listing date CHF: 7 September 1998 **ISIN/Valor** CH004885474 Bloomberg CHF: CPEN SW *of the company's main subsidiary in Ireland

Company structure

Castle Private Equity AG ("the Company") is a joint stock corporation established for an indefinite period in the Canton of Schwyz, Switzerland, by deed dated 19 July 1997. The Company's shares have been listed in Swiss Francs on the SIX Swiss Exchange since 7 September 1998 and in US Dollars since 21 January 2002. Trading in CastlePE's USD shares was discontinued on 31 October 2016.

On 22 August 2022, Castle cancelled 308,371 shares as approved at the general meeting of shareholders on 10 May 2022.

Swiss Security Number: 4885476

Board of directors

Gilbert Chalk (Chairman) Konrad Baechinger (Deputy Chairman) Thomas Amstutz Heinz Nipp

For further information, please contact Benedikt Meyer, GM, tel. +41 (0) 55 415 9710

Address

Castle Private Equity AG Schuetzenstrasse 6, CH-8808 Pfaeffikon SZ, Switzerland

Disclaimer

This document is for the intended recipient only and may not be passed on or disclosed to any other person. This document is solely for information purposes and does not constitute an offer to sell or an invitation to invest. In particular, it does not constitute an offer or solicitation in any jurisdiction where it is unlawful or where the person making the offer or solicitation is not qualified to do so or the recipient may not lawfully receive any such offer or solicitation. It is the responsibility of any person in possession of this document to inform themselves of, and to observe, all applicable laws and regulations of relevant jurisdictions.

The information and any opinions contained herein have been obtained from or are based on sources which are believed to be reliable, but their accuracy cannot be guaranteed. No responsibility can be accepted for any consequential loss from this information. Prospective investors should also inform themselves, and should take appropriate advice, on the legal requirements and as to the possible tax consequences, foreign exchange restrictions or exchange control requirements that they may encounter under the laws of the countries of their citizenship, residence or domicile and that may be relevant to the subscription, purchase, holding, exchange, redemption or disposal of any investments. Performance numbers shown are records of past performance and not an indication of future performance. See also http://www.castlepe.com/en/cpe/disclaimer.html